P1KH027





- Condition monitoring
- IO-Link 1.1
- Low switching distance deviation for black/white
- Reliably detect objects against any background

The reflex sensor with background suppression works with red light according to the angle measurement principle and is suitable for the detection of objects against any background. The sensor always has the same switching distance, regardless of the color, shape and surface of the objects. Minimal height differences can be detected with the sensors and, for example, various parts can be reliably differentiated from each other. The IO-Link interface can be used to configure the reflex sensors (PNP/NPN, NC/NO), as well as for reading out switching statuses.



Optical Data		
	300 mm	
Range		
Adjustable Range	30300 mm	
Switching Hysteresis	< 5 %	
Light Source	Red Light	
Service Life (T = +25 °C)	100000 h	
Max. Ambient Light	10000 Lux	
Light Spot Diameter	see Table 1	
Electrical Data		
Supply Voltage	1030 V DC	
Supply Voltage with IO-Link	1830 V DC	
Current Consumption (Ub = 24 V)	< 20 mA	
Switching Frequency	1000 Hz	
Switching Frequency (interference-free mode)	500 Hz	
Response Time	0,5 ms	
Response time (interference-free mode)	1 ms	
Temperature Drift (0 °C < Tu < 40 °C)	< 5 % *	
Temperature Range	-4060 °C	
Switching Output Voltage Drop	< 2 V	
Switching Output/Switching Current	100 mA	
Residual Current Switching Output	< 50 μA	
Short Circuit and Overload Protection	yes	
Reverse Polarity Protection	yes	
Lockable	yes	
Interface	IO-Link V1.1	
Protection Class	III	
Mechanical Data		
Setting Method	Multi-turn	
Housing Material	Plastic	
Degree of Protection	IP67/IP68	
Connection	M8 × 1; 3-pin	
Optic Cover	PMMA	
Safety-relevant Data		
MTTFd (EN ISO 13849-1)	2045,4 a	
NPN NO	•	
IO-Link		
Connection Diagram No.	171	
Control Panel No.	1K3	
Suitable Connection Equipment No.	8	
Suitable Mounting Technology No.	400	

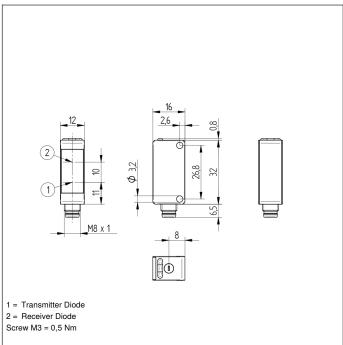
^{*} See operating instructions for further information

Complementary Products

IO-Link Master

Software







Ctrl. Panel



- 05 = Switching Distance Adjuster
- 30 = Switching Status/Contamination Warning
- 68 = Supply Voltage Indicator

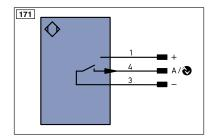
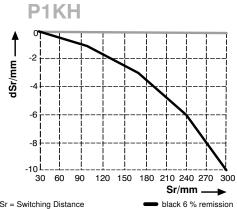


Table 1

Detection Range	30 mm	130 mm	300 mm
Light Spot Diameter	8 mm	7 mm	18 mm

Switching Distance Deviation

Typical characteristic curve based on white, 90 % remission



Sr = Switching Distance

dSr = Switching Distance Change

grey 18 % remission











