P1NH401





- Condition monitoring
- IO-Link 1.1
- Low switching distance deviation for black/white
- Reliably detect objects against any background

The reflex sensor with background suppression works with red light according to the angle measurement principle and is suitable for the detection of objects against any background. The sensor always has the same switching distance, regardless of the color, shape and surface of the objects. Minimal height differences can be detected with the sensors and, for example, various parts can be reliably differentiated from each other. The IO-Link interface can be used to configure the reflex sensors (PNP/NPN, NC/NO), as well as for reading out switching statuses.



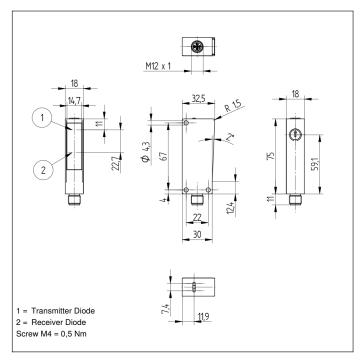
Optical Data		
Range	700 mm	
Adjustable Range	80700 mm	
Switching Hysteresis	< 5 %	
Light Source	Red Light	
Service Life (T = +25 °C)	100000 h	
Max. Ambient Light	10000 Lux	
Light Spot Diameter	see Table 1	
Electrical Data		
Supply Voltage	1030 V DC	
Supply Voltage with IO-Link	1830 V DC	
Current Consumption (Ub = 24 V)	< 30 mA	
Switching Frequency	500 Hz	
Switching Frequency (interference-free mode)	250 Hz	
Response Time	1 ms	
Response time (interference-free mode)	2 ms	
Temperature Drift (-20 °C < Tu < 60 °C)	< 5 % *	
Temperature Range	-4060 °C	
Switching Output Voltage Drop	< 2 V	
Switching Output/Switching Current	100 mA	
Short Circuit Protection	yes	
Reverse Polarity Protection	yes	
Overload Protection	yes	
Interface	IO-Link V1.1	
Protection Class	III	
Mechanical Data		
Setting Method	Single-turn	
Housing Material	Plastic	
Degree of Protection	IP67/IP68	
Connection	M12 × 1; 4-pin	
Optic Cover	PMMA	
Safety-relevant Data		
MTTFd (EN ISO 13849-1)	2028,3 a	
PNP NO/NC antivalent	•	
IO-Link		
Connection Diagram No.	215	
Control Panel No.	A28	
Suitable Connection Equipment No.	2	
Suitable Mounting Technology No.	350	

^{*} See operating instructions for further information

Complementary Products

	Dust Extraction Tube STAUBTUBUS-03
	IO-Link Master
	Set Protective Housing Z1NS001
	Software









- 05 = Switching Distance Adjuster
- 30 = Switching Status/Contamination Warning
- 68 = Supply Voltage Indicator

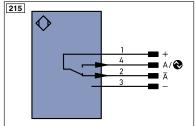
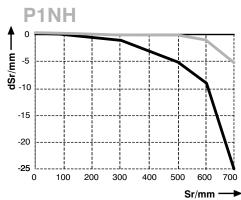


Table 1

Detection Range	80 mm	350 mm	700 mm
Light Spot Diameter	12 mm	16 mm	18 mm

Switching Distance Deviation

Typical characteristic curve based on white, 90 % remission



Sr = Switching Distance

black 6 % remission



grey 18 % remission











