Reflex Sensor with Background Suppression



- Condition monitoring
- IO-Link 1.1
- Low switching distance deviation for black/white
- Reliably detect objects against any background

The reflex sensor with background suppression works with red light according to the angle measurement principle and is suitable for the detection of objects against any background. The sensor always has the same switching distance, regardless of the color, shape and surface of the objects. Minimal height differences can be detected with the sensors and, for example, various parts can be reliably differentiated from each other. The IO-Link interface can be used to configure the reflex sensors (PNP/NPN, NC/NO), as well as for reading out switching statuses.

Optical Data Range 300 mm Adjustable Range 30...300 mm Switching Hysteresis < 5 % Light Source Red Light Service Life (T = +25 °C) 100000 h 10000 Lux Max. Ambient Light Light Spot Diameter see Table 1 **Electrical Data** 10...30 V DC Supply Voltage 18...30 V DC Supply Voltage with IO-Link Current Consumption (Ub = 24 V) < 20 mA Switching Frequency 1000 Hz Switching Frequency (interference-free mode) 500 Hz Response Time 0,5 ms Response time (interference-free mode) 1 ms Temperature Drift (0 °C < Tu < 40 °C) < 5 % * Temperature Range -40...60 °C Switching Output Voltage Drop < 2 V Switching Output/Switching Current 100 mA Residual Current Switching Output < 50 µA Short Circuit and Overload Protection yes **Reverse Polarity Protection** yes Lockable ves Interface IO-Link V1.1 Protection Class Ш **Mechanical Data** Setting Method Multi-turn Housing Material Plastic IP67/IP68 Degree of Protection Connection M8 × 1; 4-pin Optic Cover PMMA Safety-relevant Data MTTFd (EN ISO 13849-1) 2035,82 a NPN NO/NC antivalent IO-Link Connection Diagram No. 213 1K3 Control Panel No. Suitable Connection Equipment No. 7 400 Suitable Mounting Technology No.

* See operating instructions for further information

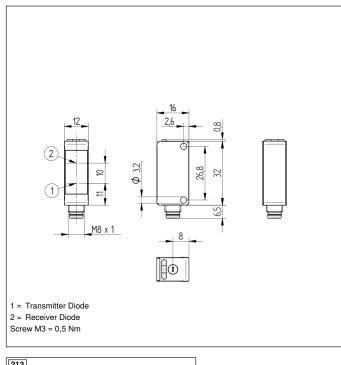


Complementary Products

IO-Link Master Software PNG//smart


Photoelectronic Sensors







Ctrl. Panel



05 = Switching Distance Adjuster

30 = Switching Status/Contamination Warning

68 = Supply Voltage Indicator

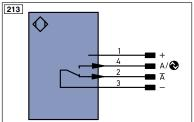
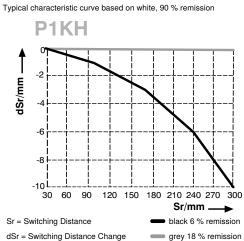


Table 1

Detection Range	30 mm	130 mm	300 mm
Light Spot Diameter	8 mm	7 mm	18 mm

Switching Distance Deviation





dSr = Switching Distance Change