## **Through-Beam Sensor**

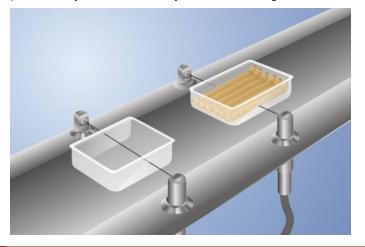
# OEII403C0103

Part Number



- Hygienic design makes it easy to clean
- Made with food safe materials that are FDA approved
- Touch teach-in, external teach-in
- Waterproof (IP68/IP69K)

InoxSens is the hygiene series from wenglor. The innovative design of InoxSens sensors allows contamination and cleaning agents to flow off by themselves. A variety of components form a complete system which integrates seamlessly into the machine. The laser welded stainless steel housing made of V4A (1.4404/316L) is corrosion-free and resistant to cleaning agents. Gapfree mounting with InoxLock and the captive optics further contribute to these sensors' optimal suitability for cleaning-heavy environments. The InoxSens sensors are set up with the help of touch teach-in and is made possible by the hermetically sealed housing.



#### **Technical Data**

Optical Data							
Range	4000 mm						
Switching Hysteresis	< 15 %						
Light Source	Red Light						
Service Life (T = +25 °C)	100000 h						
Max. Ambient Light	10000 Lux						
Opening Angle	3 °						
Electrical Data							
Sensor Type	Receiver						
Supply Voltage	1030 V DC						
Current Consumption (Ub = 24 V)	< 40 mA						
Switching Frequency	500 Hz						
Response Time	1 ms						
Temperature Drift	< 10 %						
Temperature Range	-2560 °C						
Switching Output Voltage Drop	< 2,5 V						
PNP Switching Output/Switching Current	200 mA						
Residual Current Switching Output	< 50 μA						
Short Circuit and Overload Protection	yes						
Reverse Polarity Protection	yes						
Teach Mode	NT, MT, XT						
Protection Class	III						
Mechanical Data							
Setting Method	Teach-In						
Housing Material	Stainless Steel 316L						
Degree of Protection	IP68/IP69K						
Connection	M12 × 1; 4-pin						
Optic Cover	PMMA (FDA)						
Material Control Panel	PC (FDA)						
PNP NO/NC switchable	•						
RS-232 with Adapterbox							
Connection Diagram No.	152						
Control Panel No.	II1						
Suitable Connection Equipment No.	2						
Suitable Mounting Technology No.	140 490						

**Inox**Sens

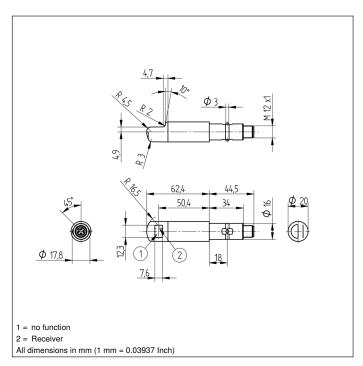
#### **Suitable Emitter**

OSII403Z0103


#### **Complementary Products**

Adapterbox A232
PNP-NPN Converter BG2V1P-N-2M
- ·

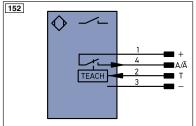




### Ctrl. Panel



- 01 = Switching Status Indicator
- 02 = Contamination Warning
- 06 = Teach Button



Legen	d		PT	Platinum measuring resistor	ENARS	Encoder A/Ā (TTL)
+	Supply Voltage +		nc	not connected	ENBRS	Encoder B/B (TTL)
-	Supply Voltage 0 V		U	Test Input	ENA	Encoder A
~	Supply Voltage (AC Voltage)		Ū	Test Input inverted	ENB	Encoder B
Α		10)	W	Trigger Input	Amin	Digital output MIN
Ā	Switching Output (N	1C)	W -	Ground for the Trigger Input	Амах	Digital output MAX
V		10)	0	Analog Output	Аок	Digital output OK
V	Contamination/Error Output (N	1C)	0-	Ground for the Analog Output	SY In	Synchronization In
E	Input (analog or digital)		BZ	Block Discharge	SY OL	T Synchronization OUT
Т	Teach Input		Awv	Valve Output	OLT	Brightness output
Z	Time Delay (activation)		а	Valve Control Output +	М	Maintenance
S	Shielding		b	Valve Control Output 0 V	rsv	reserved
RxD	Interface Receive Path		SY	Synchronization	Wire	Colors according to DIN IEC 757
TxD	Interface Send Path		SY-	Ground for the Synchronization	BK	Black
RDY	Ready		E+	Receiver-Line	BN	Brown
GND	Ground		S+	Emitter-Line	RD	Red
CL	Clock		<b>±</b>	Grounding	OG	Orange
E/A	Output/Input programmable		SnR	Switching Distance Reduction	YE	Yellow
•	IO-Link		Rx+/-	Ethernet Receive Path	GN	Green
PoE	Power over Ethernet		Tx+/-	Ethernet Send Path	BU	Blue
IN	Safety Input		Bus	Interfaces-Bus A(+)/B(-)	VT	Violet
OSSD	Safety Output		La	Emitted Light disengageable	GY	Grey
Signal	Signal Output		Mag	Magnet activation	WH	White
	Ethernet Gigabit bidirect, data lii	ne (A-D)		Input confirmation	PK	Pink
ENors422	Encoder 0-pulse 0-0 (TTL)		EDM	Contactor Monitoring	GNY	Green/Yellow









