P1NH708 LASER





- Condition monitoring
- IO-Link 1.1
- Laser class 1
- Recognition of small parts

The reflex sensor with background suppression works with red light according to the angle measurement principle and is suitable for the detection of objects against any background. The sensor always has the same switching distance, regardless of the color, shape and surface of the objects. Minimal height differences can be detected with the sensors and, for example, various parts can be reliably differentiated from each other. The IO-Link interface can be used to configure the reflex sensors (PNP/NPN, NC/NO), as well as for reading out switching statuses.



| Optical Data | | |
|--|--------------------|--|
| Range | 300 mm | |
| Adjustable Range | 65300 mm | |
| Switching Hysteresis | < 1 % | |
| Light Source | Laser (red) | |
| Wavelength | 655 nm | |
| Service Life (T = +25 °C) | 100000 h | |
| Laser Class (EN 60825-1) | 1 | |
| Max. Ambient Light | 10000 Lux | |
| Light Spot Diameter | see Table 1 | |
| Electrical Data | See Table 1 | |
| Supply Voltage | 1030 V DC | |
| Supply Voltage with IO-Link | 1830 V DC | |
| Current Consumption (Ub = 24 V) | | |
| . , , | < 15 mA 1000 Hz | |
| Switching Frequency | | |
| Switching Frequency (interference-free mode) | 500 Hz | |
| Response Time | 0,5 ms | |
| Response time (interference-free mode) | 1 ms | |
| Temperature Drift | < 2 % | |
| Temperature Range | -2560 °C | |
| Switching Output Voltage Drop | < 2 V | |
| Switching Output/Switching Current | 100 mA | |
| Short Circuit Protection | yes | |
| Reverse Polarity Protection | yes | |
| Overload Protection | yes | |
| Interface | IO-Link V1.1 | |
| Protection Class | III | |
| Mechanical Data | | |
| Setting Method | Single-turn | |
| Housing Material | Plastic | |
| Degree of Protection | IP67/IP68 | |
| Connection | M12 × 1; 4-pin | |
| Optic Cover | PMMA | |
| Safety-relevant Data | | |
| MTTFd (EN ISO 13849-1) | 2096,76 a | |
| Contamination Output | • | |
| NPN NO | Ŏ | |
| IO-Link | | |
| Connection Diagram No. | 228 | |
| Control Panel No. | A28 | |
| Suitable Connection Equipment No. | 2 | |
| Suitable Mounting Technology No. | 350 | |

Complementary Products

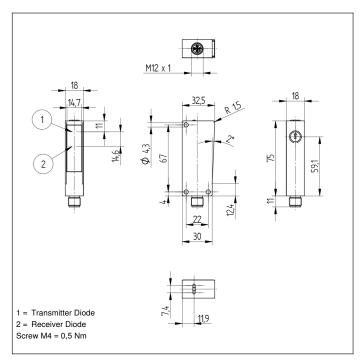
Dust Extraction Tube STAUBTUBUS-03


IO-Link Master

Set Protective Housing Z1NS001

Software







Ctrl. Panel

- 05 = Switching Distance Adjuster
- 30 = Switching Status/Contamination Warning
- 68 = Supply Voltage Indicator

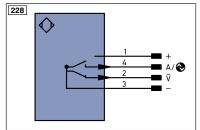


Table 1

| Detection Range | 65 mm | 150 mm | 300 mm |
|------------------------|-------|--------|--------|
| Light Spot Diameter | 3 mm | 2,5 mm | 1,5 mm |

Switching Distance Deviation

Typical characteristic curve based on white, 90 % remission

