P1NH303





- Condition monitoring
- IO-Link 1.1
- Low switching distance deviation for black/white
- Reliably detect objects against any background

The reflex sensor with background suppression works with red light according to the angle measurement principle and is suitable for the detection of objects against any background. The sensor always has the same switching distance, regardless of the color, shape and surface of the objects. Minimal height differences can be detected with the sensors and, for example, various parts can be reliably differentiated from each other. The IO-Link interface can be used to configure the reflex sensors (PNP/NPN, NC/NO), as well as for reading out switching statuses.

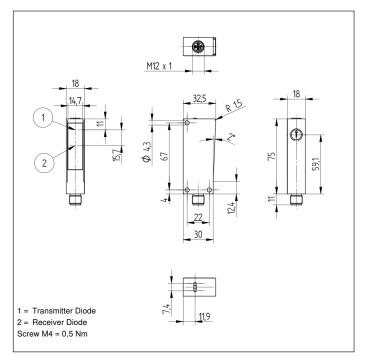


Optical Data		
Range	500 mm	
Adjustable Range	60500 mm	
Switching Hysteresis	< 5 %	
Light Source	Red Light	
Service Life (T = +25 °C)	100000 h	
Max. Ambient Light	10000 Lux	
Light Spot Diameter	see Table 1	
Electrical Data		
Supply Voltage	1030 V DC	
Supply Voltage with IO-Link	1830 V DC	
Current Consumption (Ub = 24 V)	< 25 mA	
Switching Frequency	1000 Hz	
Switching Frequency (interference-free mode)	500 Hz	
Response Time	0,5 ms	
Response time (interference-free mode)	1 ms	
Temperature Drift	< 5 %	
Temperature Range	-4060 °C	
Switching Output Voltage Drop	< 2 V	
Switching Output/Switching Current	100 mA	
Residual Current Switching Output	< 50 μA	
Short Circuit Protection	yes	
Reverse Polarity Protection	yes	
Overload Protection	yes	
Interface	IO-Link V1.1	
Protection Class	III	
Mechanical Data		
Setting Method	Single-turn	
Housing Material	Plastic	
Degree of Protection	IP67/IP68	
Connection	M12 × 1; 4-pin	
Optic Cover	PMMA	
Safety-relevant Data		
MTTFd (EN ISO 13849-1)	2069,6 a	
Contamination Output	•	
PNP NO		
IO-Link		
Connection Diagram No.	1027	
Control Panel No.	A28	
Suitable Connection Equipment No.	2	
Suitable Mounting Technology No.	350	

Complementary Products

Dust Extraction Tube STAUBTUBUS-03
IO-Link Master
Set Protective Housing Z1NS001
Software







Ctrl. Panel

05 = Switching Distance Adjuster

30 = Switching Status/Contamination Warning

68 = Supply Voltage Indicator

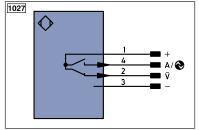
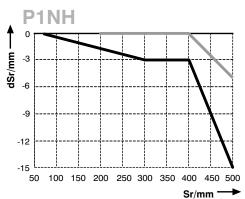


Table 1

Detection Range	60 mm	250 mm	500 mm
Light Spot Diameter	11 mm	13 mm	15 mm

Switching Distance Deviation

Typical characteristic curve based on white, 90 % remission



Sr = Switching Distance

black 6 % remission

dSr = Switching Distance Change

grey 18 % remission











