## P1KH004





- Condition monitoring
- IO-Link 1.1
- Low switching distance deviation for black/white
- Reliably detect objects against any background

The reflex sensor with background suppression works with red light according to the angle measurement principle and is designed to detect objects against any background. The sensor always has the same switching distance, regardless of the color, shape and surface of the objects. The sensor detects minimal height differences and, for example, differentiates reliably various parts from each other. The IO-Link interface can be used to configure the reflex sensors (PNP/NPN, NC/NO, switching distance), as well as for reading out switching statuses and distance values.



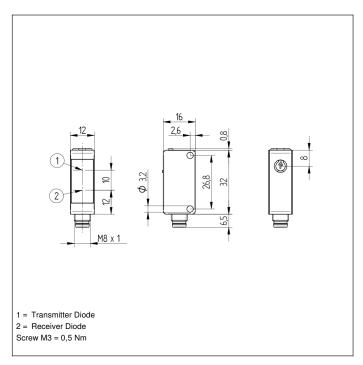
Optical Data	150 mm	
Range Adjustable Range	30150 mm	
, •		
Switching Hysteresis	< 10 %	
Light Source	Red Light	
Service Life (T = +25 °C)	100000 h	
Max. Ambient Light	10000 Lux	
Light Spot Diameter	see Table 1	
Electrical Data		
Supply Voltage	1030 V DC	
Supply Voltage with IO-Link	1830 V DC	
Current Consumption (Ub = 24 V)	< 20 mA	
Switching Frequency	1000 Hz	
Switching Frequency (interference-free mode)	500 Hz	
Response Time	0,5 ms	
Response time (interference-free mode)	1 ms	
Temperature Drift	< 5 %	
Temperature Range	-4060 °C	
Switching Output Voltage Drop	< 2 V	
Switching Output/Switching Current	100 mA	
Residual Current Switching Output	< 50 μA	
Short Circuit and Overload Protection	yes	
Reverse Polarity Protection	yes	
Lockable	yes	
Interface	IO-Link V1.1	
Protection Class	III	
Mechanical Data		
Setting Method	Potentiometer	
Housing Material	Plastic	
Degree of Protection	IP67/IP68	
Connection	M8 × 1; 3-pin	
Optic Cover	PMMA	
Safety-relevant Data		
MTTFd (EN ISO 13849-1)	1725,77 a	
PNP NO	•	
IO-Link		
Connection Diagram No.	216	
Control Panel No.	1K1	
Suitable Connection Equipment No.	8	
Suitable Mounting Technology No.	400	

## **Complementary Products**

IO-Link Master

Software







Ctrl. Panel

05 = Switching Distance Adjuster

30 = Switching Status/Contamination Warning

68 = Supply Voltage Indicator

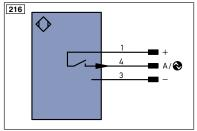


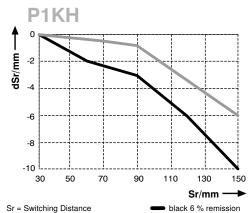
Table 1

Detection Range	50 mm	100 mm	150 mm
Light Spot Diameter	5 mm	7 mm	10 mm

dSr = Switching Distance Change

## **Switching Distance Deviation**

Typical characteristic curve based on white, 90 % remission



grey 18 % remission





