Reflex Sensor with Background Suppression

P1KH011

PNG // smart



- Condition monitoring
- IO-Link 1.1
- Low switching distance deviation for black/white
- Reliably detect objects against any background

The reflex sensor with background suppression works with red light according to the angle measurement principle and is suitable for the detection of objects against any background. The sensor always has the same switching distance, regardless of the color, shape and surface of the objects. Minimal height differences can be detected with the sensors and, for example, various parts can be reliably differentiated from each other. The IO-Link interface can be used to configure the reflex sensors (PNP/NPN, NC/NO), as well as for reading out switching statuses.

Optical Data	
Range	300 mm
Adjustable Range	30300 mm
Switching Hysteresis	< 5 %
Light Source	Red Light
Service Life (T = +25 °C)	100000 h
Max. Ambient Light	10000 Lux
Light Spot Diameter	see Table 1
Electrical Data	
Supply Voltage	1030 V DC
Supply Voltage with IO-Link	1830 V DC
Current Consumption (Ub = 24 V)	< 20 mA
Switching Frequency	1000 Hz
Switching Frequency (interference-free mode)	500 Hz
Response Time	0,5 ms
Response time (interference-free mode)	1 ms
Temperature Drift (0 °C < Tu < 40 °C)	< 5 % *
Temperature Range	-4060 °C
Switching Output Voltage Drop	< 2 V
Switching Output/Switching Current	100 mA
Residual Current Switching Output	< 50 µA
Short Circuit and Overload Protection	yes
Reverse Polarity Protection	yes
Lockable	yes
Interface	IO-Link V1.1
Protection Class	
Mechanical Data	
Setting Method	Multi-turn
Housing Material	Plastic
Degree of Protection	IP67/IP68
Connection	M12 × 1; 4-pin
Cable Length	20 cm
Optic Cover	PMMA
Safety-relevant Data	
MTTFd (EN ISO 13849-1)	2035,82 a
PNP NO/NC antivalent	
IO-Link	Ŭ.
Connection Diagram No.	215
Control Panel No.	1K3
Suitable Connection Equipment No.	2
Suitable Mounting Technology No.	400

* See operating instructions for further information

* Temperature range with permanently installed cable, bending radius: > 20 mm

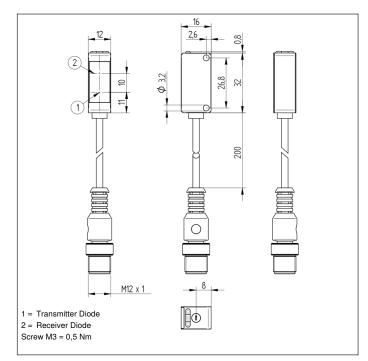


Complementary Products

IO-Link Master Software

Photoelectronic Sensors







Ctrl. Panel

05 = Switching Distance Adjuster

30 = Switching Status/Contamination Warning

68 = Supply Voltage Indicator

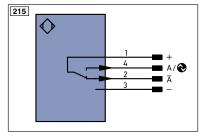
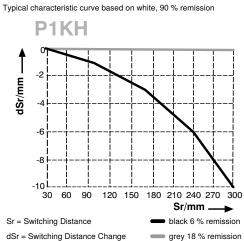


Table 1

Detection Range	30 mm	130 mm	300 mm
Light Spot Diameter	8 mm	7 mm	18 mm

Switching Distance Deviation





dSr = Switching Distance Change