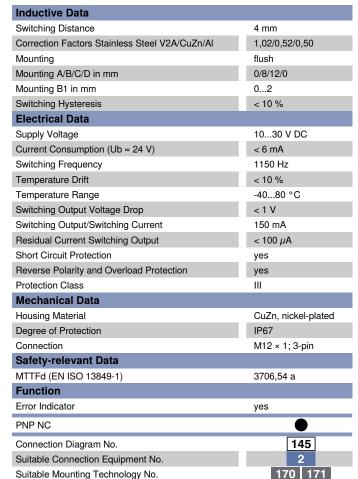
112H023

Part Number

weproTec







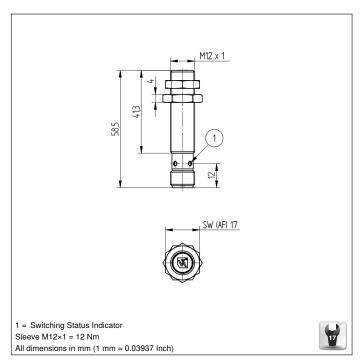
- Increased switching distance
- Innovative ASIC circuit technology
- Integrated error display
- Minimal mounting clearance thanks to wenglor weproTec

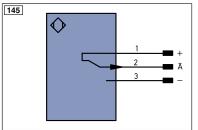
Inductive Sensors with increased switching distances are distinguished by rugged design, easy installation and reliable measured values. The large range makes additional types of sensor superfluous because they can also be used to implement special applications. In addition to error-free operation of several sensors in a very small space, the new generation also provides the possibility of detecting system errors before it's too late thanks to ASIC und wenglor weproTec.

Complementary Products

PNP-NPN Converter BG2V1P-N-2M







_eger	10	PT	Platinum measuring resistor	ENARS422	Encoder A/Ā (TTL)
+	Supply Voltage +	nc	not connected	ENBR5422	Encoder B/B (TTL)
-	Supply Voltage 0 V	U	Test Input	ENA	Encoder A
~	Supply Voltage (AC Voltage)	Ū	Test Input inverted	ENB	Encoder B
Α	Switching Output (NO)	W	Trigger Input	Amin	Digital output MIN
Ā	Switching Output (NC)	W -	Ground for the Trigger Input	Амах	Digital output MAX
٧	Contamination/Error Output (NO)	0	Analog Output	Аок	Digital output OK
V	Contamination/Error Output (NC)	0-	Ground for the Analog Output	SY In	Synchronization In
Е	Input (analog or digital)	BZ	Block Discharge	SY OUT	
Т	Teach Input	Awv	Valve Output	OLT	Brightness output
Z	Time Delay (activation)	а	Valve Control Output +	М	Maintenance
S	Shielding	b	Valve Control Output 0 V	rsv	reserved
RxD	Interface Receive Path	SY	Synchronization	Wire Co	olors according to DIN IEC 757
TxD	Interface Send Path	SY-	Ground for the Synchronization	BK	Black
RDY	Ready	E+	Receiver-Line	BN	Brown
GND	Ground	S+	Emitter-Line	RD	Red
CL	Clock	÷	Grounding	OG	Orange
E/A	Output/Input programmable	SnR	Switching Distance Reduction	YE	Yellow
•	IO-Link	Rx+/-	- Ethernet Receive Path	GN	Green
PoE	Power over Ethernet	Tx+/-	- Ethernet Send Path	BU	Blue
IN	Safety Input	Bus	Interfaces-Bus A(+)/B(-)	VT	Violet
OSSD	Safety Output	La	Emitted Light disengageable	GY	Grey
Signal	Signal Output	Mag	Magnet activation	WH	White
BI_D+/-	- Ethernet Gigabit bidirect, data line		Input confirmation	PK	Pink
FNnessa	Encoder 0-pulse 0-0 (TTL)	EDM	Contactor Monitoring	GNYE	Green/Yellow

Mounting

