Thru-beam sensor



c(VL **VISC**� CE US

Model Number

ML6-P-8m-RT/25/76a/115/136

Thru-beam sensor with 2 m fixed cable

Features

- Precision sensor for standard • applications
- Miniature design with very robust and ٠ versatile mounting options
- Short response time .
- Rear mounting option for easy • mounting without mounting bracket

Product information

The ML6 series is characterized by a robust, powerful and standard design in a miniature housing. The housing offers IP67/IP69K degree of protection, a food-grade lens, highly visible LEDs and robust all-metal bushings for mounting. Adjustable and tamper-proof sensors with a double push-pull output are available. The sensors have a high ambient light limit. Reflections from the background are suppressed. The unusually small, sharp light spot and the quick response time offer maximum switching precision on object edges. Clearly visible red light sources facilitates alignment. A high-performance fixed focus background suppressor is a useful feature. The sensors are suitable for precise object detection and open up a wide range of application fields.

Dimensions

Transmitter

Receiver

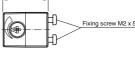
ø 3.

55.2

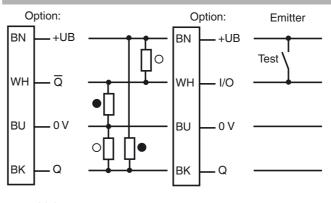


13.9 80 Ci Optical axis





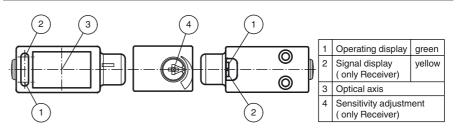
Electrical connection





= Dark on

Indicators/operating means



USA: +1 330 486 0001 fa-info@us.pepperl-fuchs.com

Germany: +49 621 776 1111 fa-info@de.pepperl-fuchs.com

Singapore: +65 6779 9091 fa-info@sg.pepperl-fuchs.com ⁵ PEPPERL+FUCHS 1

Technical data		
System components		
Emitter		ML6-T-8m-RT/76a/115
Receiver		ML6-R/25/115/136
General specifications		
Effective detection range		0 8000 mm
Threshold detection range		10000 mm
Light source		LED
Light type		modulated visible red light
Target size		min. 7 mm
Diameter of the light spot		300 mm at 8000 mm detection range
Angle of divergence		approx. 2 °
Ambient light limit		40000
Continuous light		40000 Lux
Modulated light		5000 Lux
Functional safety related parame	eters	550 -
MTTF _d		550 a
Mission Time (T _M)		20 a
Diagnostic Coverage (DC)		60 %
Indicators/operating means		
Operation indicator		LED green, statically lit Power on , Undervoltage indicator: Green LED, pulsing (approx. 0.8 Hz) , short-circuit : LED green flashing (approx. 4 Hz)
Function indicator		LED yellow, lights up with receiver lit flashes when falling short of the stability control
Control elements		sensitivity adjustment
Electrical specifications		
Operating voltage	U _Β	10 30 V DC
Ripple		< 10 %
No-load supply current	I ₀	< 15 mA at 24 V DC
Input		
Test input		emitter deactivation at +U _B
Output		
Switching type		light/dark on, programmable
Signal output		2 push-pull (4 in 1) outputs, complementary, short-circuit proof reverse polarity protected
Switching voltage		max. 30 V DC
Switching current		max. 100 mA
Voltage drop	Ud	≤ 2.5 V DC
Switching frequency	f	1 kHz
Response time		500 μs
Conformity		
Product standard		EN 60947-5-2
Ambient conditions		
Ambient temperature		-20 60 °C (-4 140 °F)
Storage temperature		-20 75 °C (-4 167 °F)
Mechanical specifications		
Housing width		13.9 mm
Housing height		31.4 mm
Housing depth		18 mm
Degree of protection		IP67 / IP69K
Connection		2 m fixed cable
Material		
Housing		ABS
Optical face		PMMA
Cable		PUR
Mass		50 g (device)
Compliance with standards and directives		
Standard conformity		
Shock and impact resistance Vibration resistance		IEC / EN 60068. half-sine, 40 g in each X, Y and Z directions IEC / EN 60068-2-6. Sinus. 10 -2000 Hz, 10 g in each X, Y and directions
Approvals and certificates		
Approvals and certificates		cl II us Listed
Approvals and certificates UL approval CCC approval		cULus Listed CCC approval / marking not required for products rated ≤36 V

Accessories

OMH-4.1 Mounting Clamp

OMH-ML6 Mounting bracket

OMH-ML6-U Mounting bracket

OMH-ML6-Z Mounting bracket

OMH-11-02 Aperture-V-H 0.5 mm Slit diaphragm can be affixed for detecting very small parts

OMH-11-04 Aperture-V-H 1.0 mm Slit diaphragm can be affixed for detecting very small parts

OMH-11-06 Aperture-V-H 1.5 mm Slit diaphragm can be affixed for detecting very small parts

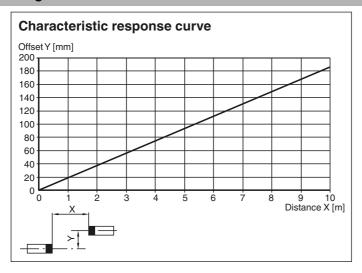
OMH-11-08 Aperture-V-H 2.0 mm Slit diaphragm can be affixed for detecting very small parts

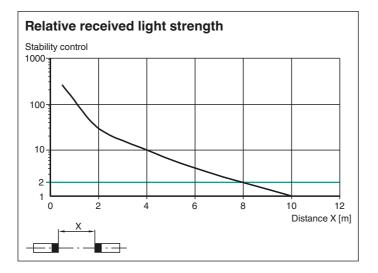
Other suitable accessories can be found at www.pepperl-fuchs.com

Germany: +49 621 776 1111 fa-info@de.pepperl-fuchs.com

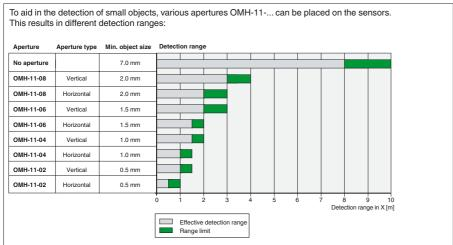
2

Curves/Diagrams





Curves/Diagrams



www.pepperl-fuchs.com

 Refer to "General Notes Relating to Pepperl+Fuchs Product Information"

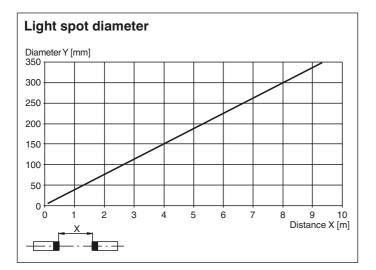
 Pepperl+Fuchs Group
 USA: +1 330 486 0001
 G

USA: +1 330 486 0001 fa-info@us.pepperl-fuchs.com

486 0001 Germany: + erl-fuchs.com fa-info@de.r

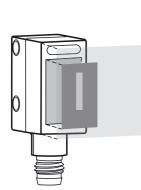
Germany: +49 621 776 1111 fa-info@de.pepperl-fuchs.com Singapore: +65 6779 9091 fa-info@sg.pepperl-fuchs.com FEPPERL+FUCHS

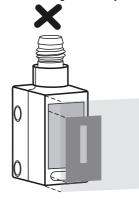
3



Aperture alignment

When attaching the aperture, make sure that the sensor lens is aligned exactly with the black aperture.





4

Germany: +49 621 776 1111 fa-info@de.pepperl-fuchs.com

EPPPERL+FUCHS