



Model Number

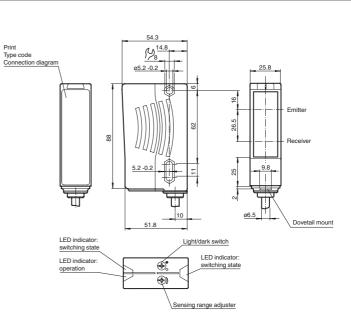
RL28-8-H-700-RT/47/115

Background suppression sensor with 2.5 m fixed cable

Features

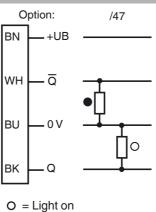
CE

- Ultra bright LEDs for power on and • switching state
- Good alignability due to red ٠ transmission LED
- Not sensitive to ambient light, even • with switched energy saving lamps
- Waterproof, degree of protection IP67 •
- Protection class II



Electrical connection

Dimensions



= Dark on



Technical data

l'echnical data		
General specifications		
Detection range		20 700 mm
Detection range min.		20 200 mm
Detection range max.		20 700 mm
Background suppression		max. + 10 % of the upper limit of
Light source		LED
Light type		modulated visible red light , 660
Black/White difference (6 %/90 %)	< 20 %
Diameter of the light spot		approx. 15 mm at a distance of 7
Angle of divergence		Emitter 1.2°, Receiver 2°
Ambient light limit		50000 Lux
Functional safety related param	eters	
MTTF _d		720 a
Mission Time (T _M)		20 a
Diagnostic Coverage (DC)		0 %
Indicators/operating means		
Operation indicator		LED green
Function indicator		2 LEDs yellow ON: object inside the scanning ra OFF: object outside the scanning
Control elements		Sensing range adjuster , Light-o
Electrical specifications		
Operating voltage	UB	10 30 V DC
Ripple		10 %
No-load supply current	I ₀	≤ 40 mA
Output		
Switching type		light/dark on switchable
Signal output		2 PNP, complementary, short-cir protected, open collectors
Switching voltage		max. 30 V DC
Switching current		max. 200 mA
Switching frequency	f	250 Hz
Response time		2 ms
Conformity		
Product standard		EN 60947-5-2
Ambient conditions		
Ambient temperature		-40 60 °C (-40 140 °F)
Storage temperature		-40 75 °C (-40 167 °F)
Mechanical specifications		
Housing width		25.8 mm
Housing height		88 mm
Housing depth		54.3 mm
Degree of protection		IP67
Connection		2500 mm fixed cable
Material		
Housing		Plastic ABS
Optical face		plastic
Mass		70 g
Approvals and certificates		
Protection class		II, rated voltage \leq 250 V AC with according to IEC 60664-1
UL approval		E87056 , cULus Listed , class 2

20 700 mm
20 200 mm
20 700 mm
max. + 10 % of the upper limit of the detection range
LED
modulated visible red light , 660 nm
< 20 %
approx. 15 mm at a distance of 700 mm
Emitter 1.2°, Receiver 2°
50000 Lux
720 a
20 a
0 %
LED green
2 LEDs yellow ON: object inside the scanning range OFF: object outside the scanning range
Sensing range adjuster, Light-on/dark-on changeover switch
10 30 V DC
10 %
≤ 40 mA
light/dark on switchable
2 PNP, complementary, short-circuit protected, reverse polarity protected , open collectors
max. 30 V DC
max. 200 mA
250 Hz
2 ms
EN 60947-5-2
EN 00947-5-2
-40 60 °C (-40 140 °F)
-40 75 °C (-40 167 °F)
25.8 mm
88 mm
54.3 mm
IP67
2500 mm fixed cable
Plastic ABS
plastic
70 g
II, rated voltage \leq 250 V AC with pollution degree 1-2
according to IEC 60664-1
E87056, cULus Listed, class 2 power supply, type rating 1
-

Accessories

OMH-05 Mounting aid for round steel ø 12 mm or sheet 1.5 mm ... 3 mm

OMH-07 Mounting aid for round steel ø 12 mm or sheet 1.5 mm ... 3 mm

OMH-21 Mounting bracket

OMH-22 Mounting bracket

OMH-MLV11-K dove tail mounting clamp

OMH-RLK29-HW Mounting bracket for rear wall mounting

OMH-RL28-C Weld slag cover model

Other suitable accessories can be found at www.pepperl-fuchs.com

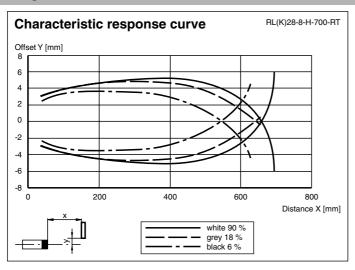
2

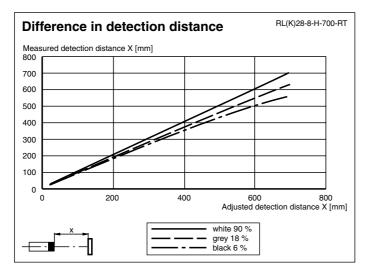
Germany: +49 621 776 4411

Singapore: +65 6779 9091 fa-info@sg.pepperl-fuchs.com



Curves/Diagrams





Additional information

Mounting instructions:

There are two bore holes for mounting the sensor with M5 bolts. The base surface must be flat to avoid distorting the housing during mounting. It is advisable to secure the bolts with spring washers so that the sensor does not become misaligned. Outdoor installation:

The sensor must be protected against rain and splash-water, possibly must a cover be installed.

Adjustment:

Adjust the sensor on the background. After the connecting to the power supply the green LED illuminates. In case the yellow LEDs illuminate too, the detection range needs to be reduced with the detection range adjuster, until the yellow LEDs is switched off. If the object is moved into the detection range the yellow LEDs illuminates.

Driving inductive loads:

If the sensor are used to drive inductive loads, the following safety procedures must be carried out: For operating voltage of 10 ... 30 V DC: fit a protection diode, max. 200 mA

