

Model Number

GLK18-8-200-S/25/161/166

Diffuse mode sensor Plastic connector Micro AC 1/2", 4-pin

Features

Short design in M18 plastic housing

EAC

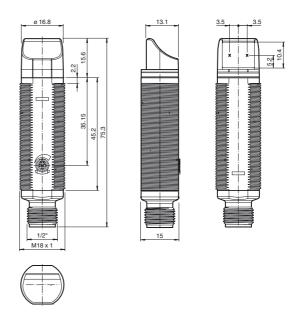
(W)

- Sidelookerversion
- 4 LEDs indicator for 360° visibility
- · Optimal price/power ratio
- Optimized potentiometer design for a clear control button layout in the application
- Universal usage at different power supplies

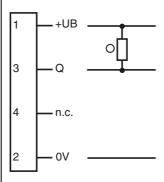
Product information

The GLV/GLK18 series sensors help improve the efficiency of machines and systems. The design of the M18 plastic housing, the connection technology, and sensor properties are highly standardized. Concentrating on the key sensor requirements has produced a robust and reliable product series for DC and AC/DC voltage systems without any overengineering. The mounting set included in the scope of delivery and the optimized potentiometer design ensure fast assembly and easy configuration.

Dimensions



Electrical connection



- O = Light on
- = Dark on

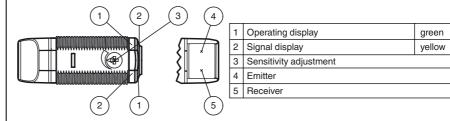
Pinout



Wire colors

RD/BK (red/black)
RD/WH (red/white)
RD (red)
GN (green)

Indicators/operating means



Technical data		
General specifications		
Detection range		50 200 mm adjustable
Detection range max.		0 200 mm
Reference target		100 mm x 100 mm Kodak white
Light source		LED
Light type		modulated visible red light , 640 nm
Diameter of the light spot		approx. 15 mm at 200 mm
Angle of divergence		approx. 4 °
Optical face		lateral
Ambient light limit		30000 Lux; according to EN 60947-5-2:2007
Hysteresis	Н	< 15 %
Accessories provided		Mounting aids
Indicators/operating means		
Operation indicator		LED green, statically lit Power on
Function indicator		LED yellow: lights when object is detected; flashes when falling short of the stability control
Control elements		sensitivity adjustment
Electrical specifications		
Operating voltage	U_{B}	20 250 V AC/DC
No-load supply current	I ₀	< 2.5 mA
Output		
Switching type		light on
Signal output		N-channel MOSFET, short circuit protected
Switching voltage		max. 250 V AC/DC
Switching current		max. 200 mA
Voltage drop	Ud	≤ 3.5 V AC/DC
Switching frequency	f	50 Hz
Response time		≤ 10 ms
Conformity		
Product standard		EN 60947-5-2
Ambient conditions		
Ambient temperature		-20 60 °C (-4 140 °F)
Storage temperature		-40 70 °C (-40 158 °F)
Mechanical specifications		, , , , , , , , , , , , , , , , , , , ,
Degree of protection		IP67
Connection		Micro AC connector, 1/2" V124 ; 4-pin
Material		
Housing		PC-PBT
Optical face		PMMA
Mass		approx. 10 g
Compliance with standards and directives		
Standard conformity		
Standards		UL 508
Approvals and certificates		TD 011 000/0044
EAC conformity		TR CU 020/2011 TR CU 004/2011
Protection class		II, rated insulation voltage \leq 250 V AC with pollution degree 1-2 according to IEC 60664-1
UL approval		cULus Listed, Type 1 enclosure
CCC approval		Certified by China Compulsory Certification (CCC)
Approvals		CE

Accessories

CPZ18B03

Mounting Bracket with swivel nut

Mounting flange, 18 mm

BF 18-F

Plastic mounting adapter, 18 mm

Universal mounting bracket for cylindrical sensors with a diameter of 5 ... 30 mm

V124-G-YE2M-PVC

Connecting cable, 1/2" - 20 UNF, 4-pin, PVC cable

V124-W-YE2M-PVC

Connecting cable, 1/2" - 20 UNF, 4-pin, **PVC** cable

Other suitable accessories can be found at www.pepperl-fuchs.com

Curves/Diagrams

