



((



Model Number

ML100-8-1000-RT/95/103

Diffuse mode sensor with 4-pin, M8 x 1 connector

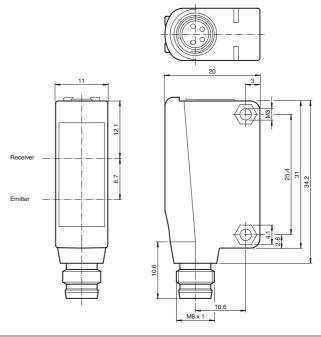
Features

- Miniature design
- Easy to use
- Very bright, highly visible light spot
- · Full metal thread mounting
- Highly visible LEDs for Power ON and switching state
- Not sensitive to ambient light

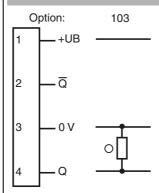
Product information

The ML100 series is characterized by its miniature housing with integral, all-metal threaded bushings. All versions are equipped with a visible red transmitter LED. This greatly simplifies installation and commissioning. The switching states are easily visible from all directions thanks to the highly visible LEDs.

Dimensions



Electrical connection



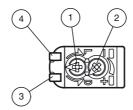
- O = Light on
- = Dark on

Pinout

Wire colors in accordance with EN 60947-5-2

2 1 3 1 | BN (brown) 2 | WH (white) 3 | BU (blue) 4 | BK (black)

Indicators/operating means



1	Light-Dark-switching	
2	Sensitivity adjuster	
3	Signal display	yellow
4	Operating display	green

Technical data			
General specifications			
Detection range		0 1000 mm	
Adjustment range		100 1000 mm	
Reference target		standard white, 100 mm x 100 mm	
Light source		LED	
Light type		modulated visible red light	
Polarization filter		no	
Diameter of the light spot		approx. 75 mm at a distance of 1000 mm	
Angle of divergence		approx. 2 °	
Optical face		frontal	
Ambient light limit		EN 60947-5-2:2007+A1:2012	
Functional safety related param	eters		
MTTF _d		860 a	
Mission Time (T _M)		20 a	
Diagnostic Coverage (DC)		0 %	
Indicators/operating means			
Operation indicator		LED green: power on	
Function indicator		LED yellow, lights up with receiver lit	
Control elements		sensitivity adjustment	
Control elements		Light-on/dark-on changeover switch	
Electrical specifications			
Operating voltage	U _B	10 30 V DC	
Ripple		max. 10 %	
No-load supply current	I ₀	< 20 mA	
Output			
Switching type		The switching type of the sensor is adjustable. The default setting is: light on	
Signal output		1 PNP output, short-circuit protected, reverse polarity protected, open collector	
Switching voltage		max. 30 V DC	
Switching current		max. 100 mA , resistive load	
Voltage drop	U_d	≤ 1.5 V DC	
Switching frequency	f	1000 Hz	
Response time		0.5 ms	
Ambient conditions			
Ambient temperature		-30 60 °C (-22 140 °F)	
Storage temperature		-40 70 °C (-40 158 °F)	
Mechanical specifications			
Degree of protection		IP67	
Connection		Male connector M8 x 1 , 4-pin	
Material			
Housing		PC (Polycarbonate)	
Optical face		PMMA	
Mass		approx. 10 g	
Compliance with standards and ves	directi	-	
Directive conformity			
EMC Directive 2004/108/EC		EN 60947-5-2	
Standard conformity			
Standards		UL 60947-5-2	
Approvals and certificates			
UL approval		cULus Listed, Class 2 Power Source or listed Power Supply with a limited voltage output with (maybe integrated) fuse (max. 3.3 A according UL248), Type 1 enclosure	
000		000 1/ 1: 1 1/ 1/ 1/00//	

Accessories

OMH-ML100-03

Mounting aid for round steel ø 12 mm or sheet 1.5 mm ... 3 mm

OMH-ML100-04

Mounting aid for ML100 series, Mounting bracket

OMH-ML100-05

Mounting aid for ML100 series, Mounting bracket

OMH-F10-ML100

Mounting aid for ML100 series

OMH-10

Mounting aid

V31-WM-2M-PUR

Female cordset, M8, 4-pin, PUR cable

V31-GM-2M-PUR

Female cordset, M8, 4-pin, PUR cable

OMH-ML100-S1

Mounting bracket

OMH-ML100-08

Mounting aid for ML100 series, Snap-in

Other suitable accessories can be found at www.pepperl-fuchs.com

EPPERL+FUCHS

CCC approval

CCC approval / marking not required for products rated \leq 36 V

Curves/Diagrams

