OBT80-R103-EP-IO-V3-1T-L

Dimensions



Model Number

OBT80-R103-EP-IO-V3-1T-L

Triangulation sensor (BGE) with 3-pin, M8 x 1 connector

Features

- Miniature design with versatile • mounting options
- Secure and gapless detection, even ٠ near the surface through background evaluation
- DuraBeam Laser Sensors durable ٠ and employable like an LED
- Extended temperature range -40°C ... 60°C
- High degree of protection IP69K
- IO-link interface for service and process data

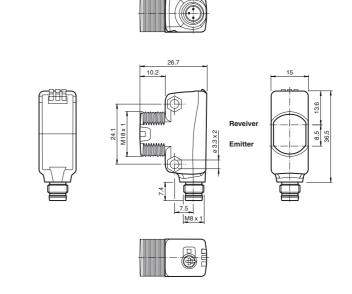
Product information

The R103 series miniature optical sensors are the first devices of their kind to offer an end-to-end solution in a small single standard design - from thru-beam sensor through to a distance measurement device. As a result of this design, the sensors are able to perform practically all standard automation tasks.

The entire series enables sensors to communicate via IO-Link.

The DuraBeam laser sensors are durable and can be used in the same way as a standard sensor.

The use of Multi Pixel Technology gives the standard sensors a high level of flexibility and enables them to adapt more effectively to their operating environment.



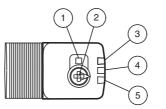
Electrical connection







Indicators/operating means



1	Light-on/dark-on changeover switch
2	Sensing range adjuster
3	Operating indicator / dark on
4	Function indicator
5	Operating indicator / light on

Refer to "General Notes Relating to Pepperl+Fuchs Product Information"

Pepperl+Fuchs Group www.pepperl-fuchs.com

USA: +1 330 486 0001 fa-info@us.pepperl-fuchs.com Germany: +49 621 776 4411

fa-info@de.pepperl-fuchs.com

Singapore: +65 6779 9091 fa-info@sg.pepperl-fuchs.com



Laserlabel

Technical data

General specifications Detection range Detection range min. Detection range max Adjustment range Reference target Light source Light type Laser nominal ratings Note Laser class Wave length Beam divergence Pulse length Repetition rate max. pulse energy Black/White difference (6 %/90 %) Diameter of the light spot Angle of divergence Ambient light limit Functional safety related parameters MTTF_d Mission Time (T_M) Diagnostic Coverage (DC)

Indicators/operating means Operation indicator

Function indicator

Control elements Control elements Electrical specifications Operating voltage Ripple No-load supply current Protection class Interface Interface type Device profile Transfer rate IO-Link Revision

SIO mode support Device ID Compatible master port type

Output Switching type

Min. cycle time

Process data witdh

Signal output

Switching voltage Switching current Usage category

Voltage drop Switching frequency Response time **Conformity** Communication interface

Product standard Laser safety Ambient conditions Ambient temperature

Storage temperature Mechanical specifications

Housing width

Housing height

7 ... 80 mm
7 ... 25 mm
7 ... 80 mm
25 ... 80 mm
25 ... 80 mm
standard white, 100 mm x 100 mm
laser diode
modulated visible red light
LASER LIGHT , DO NOT STARE INTO BEAM

- 680 nm > 5 mrad d63 < 1 mm in the range of 150 mm ... 250 mm 3 μs approx. 13 kHz 10.4 nJ < 5 % at 120 mm < 1 mm at a distance of 60 mm approx. 0.3 ° EN 60947-5-2 40000 Lux

560 a

 U_B

 I_0

20 a

0%

LED green: constantly on - power on flashing (4Hz) - short circuit flashing with short break (1 Hz) - IO-Link mode LED yellow: constantly on - object detected constantly off - object not detected Light-on/dark-on changeover switch Sensing range adjuster

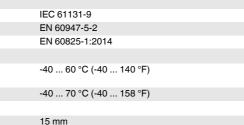
10 ... 30 V DC max. 10 % < 20 mA at 24 V supply voltage III

IO-Link (via C/Q = pin 4) Smart Sensor COM 2 (38.4 kBaud) 1.1 2.3 ms Process data input 1 Bit Process data output 2 Bit yes 0x110706 (1115910)

A

Ud

The switching type of the sensor is adjustable. The default setting is: C/Q - Pin4: NPN normally open / dark-on, PNP normally closed / light-on, IO-Link 1 push-pull (4 in 1) output, short-circuit protected, reverse polarity protected, overvoltage protected max. 30 V DC max. 100 mA, resistive load DC-12 and DC-13 \leq 1.5 V DC 1650 Hz 300 µs



CLASS 1 LASER PRODUCT CLASS 1 LASER PRODUCT LC 60825-1: 2007 certified. Complies with 21 CFR 1040.10 and 1040.11 except for deviations pursuant to Laser Notice No. 50, dated June 24, 2007 CLASSS 1 LASES 1 LASER PRODUCT

IEC 60825-1: 2007 certified. Complies with 21 CFR 1040.10 and 1040.11 except for deviations pursuant to Laser Notice No. 50, dated June 24, 2007

Accessories

IO-Link-Master02-USB IO-Link master, supply via USB port or separate power supply, LED indicators, M12 plug for sensor connection

V3-WM-2M-PUR Cable socket, M8, 3-pin, PUR cable

OMH-R103-01 Mounting bracket

V31-GM-2M-PUR Female cordset, M8, 4-pin, PUR cable

V31-WM-2M-PUR Female cordset, M8, 4-pin, PUR cable

OMH-R101-Front Mounting Clamp

OMH-R101 Mounting Clamp

OMH-4.1 Mounting Clamp

OMH-ML6 Mounting bracket

OMH-ML6-U Mounting bracket

OMH-ML6-Z Mounting bracket

Other suitable accessories can be found at a www.pepperl-fuchs.com

 Refer to "General Notes Relating to Pepperl+Fuchs Product Information"

 Pepperl+Fuchs Group
 USA: +1 330 486 0001
 G

www.pepperl-fuchs.com

USA: +1 330 486 0001 Germany: fa-info@us.pepperl-fuchs.com fa-info@de

43.9 mm

Germany: +49 621 776 4411 fa-info@de.pepperl-fuchs.com Singapore: +65 6779 9091 fa-info@sg.pepperl-fuchs.com



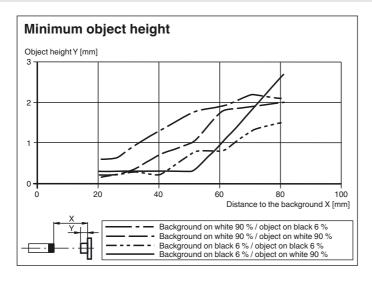
Housing depth
Degree of protection
Connection
Material
Housing
Optical face
Mass

26.7 mm IP67 / IP69 / IP69K M8 x 1 connector, 3-pin

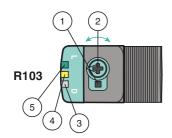
PC (Polycarbonate) PMMA approx. 12 g

Approvals and certificates

UL approval FDA approval E87056 , cULus Listed , class 2 power supply , type rating 1 IEC 60825-1:2007 Complies with 21 CFR 1040.10 and 1040.11 except for deviations pursuant to Laser Notice No. 50, dated June 24, 2007



Functions and Operation



- 1 Light-on / dark-on changeover switch
- 2 Sensing range / sensitivity adjuster
- 3 Operating indicator / dark on
- 4 Signal indicator
- 5 Operating indicator / light on

To unlock the adjustment functions turn the sensing range adjuster / sensitivity adjuster for more than 180 degrees.

Sensing Range/ Sensitivity

Turn sensing range / sensitivity adjuster clockwise to increase sensing range / sensitivity.

Turn sensing range / sensitivity adjuster counter clockwise to decrease sensing range / sensitivity.

If the end of the adjustment range is reached, the signal indicator starts flashing with 8 Hz.

Light-on / Dark-on Configuration

Press the light-on / dark-on changeover switch for more than 1 second (less than 4 seconds). The light-on / dark-on mode changes and the operating indicators are activated accordingly.

If you press the light-on / dark-on changeover switch for more than 4 seconds, the light-on /dark-on mode changes back to the original setting. On release of the light-on / dark-on changeover switch the current state is activated.

Restore Factory Settings

Press the light-on / dark-on changeover switch for more than 10 seconds (less than 30 seconds) until all LEDs turn off. On release of the light-on / dark-on changeover switch the signal indicator turns on. After 5 seconds the sensor resumes operation with factory default settings.

After 5 minutes of inactivity the sensing range / sensitivity adjustment is locked. In order to reactivate the sensing range / sensitivity adjustment, turn the sensing range / sensitivity adjuster for more than 180 degrees.

Pepperl+Fuchs Group www.pepperl-fuchs.com Germany: +49 621 776 4411 fa-info@de.pepperl-fuchs.com Singapore: +65 6779 9091 fa-info@sg.pepperl-fuchs.com

