





 ϵ





Model Number

OBT60-R102-2P1-IO

Triangulation sensor (BGS) with 2 m fixed cable

Features

- Miniature design with versatile mounting options
- Best background suppressor in its class
- Precision object detection, almost irrespective of the color
- Extended temperature range -40°C ... 60°C
- High degree of protection IP69K
- IO-link interface for service and process data

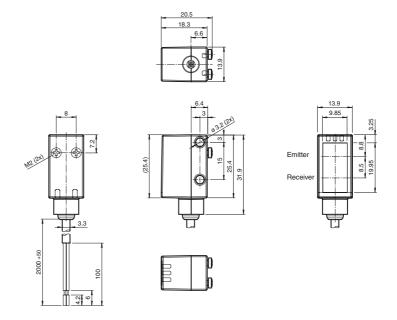
Product information

The miniature optical sensors are the first devices of their kind to offer an end-to- end solution in a small single standard design — from thru-beam sensor through to a distance measurement device. As a result of this design, the sensors are able to perform practically all standard automation tasks.

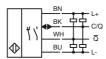
The DuraBeam laser sensors are durable and can be used in the same way as a standard sensor.

The use of Multi Pixel Technology gives the standard sensors a high level of flexibility and enables them to adapt more effectively to their operating environment.

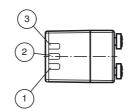
Dimensions



Electrical connection



Indicators/operating means



- 1 Operating indicator / dark on
- 2 Signal indicator
- 3 Operating indicator / light on

Technical data General specifications 10 ... 60 mm Detection range 10 ... 80 mm Detection range max. starts from 80 mm Background suppression standard white, 100 mm x 100 mm Reference target Light source Light type modulated visible red light LED risk group labelling exempt group Black/White difference (6 %/90 %) approx. 3 mm Diameter of the light spot approx. 4 mm at 60 mm Angle of divergence approx. 5 Ambient light limit EN 60947-5-2: 40000 Lux Functional safety related parameters 600 a MTTF_d Mission Time (T_M) 20 a 0 % Diagnostic Coverage (DC) Indicators/operating means Operation indicator LED green: constantly on - power on flashing (4Hz) - short circuit flashing with short break (1 Hz) - IO-Link mode Function indicator LED yellow: constantly on - object detected constantly off - object not detected **Electrical specifications** Operating voltage U_B 10 ... 30 V DC max. 10 % Ripple No-load supply current I_0 < 25 mA at 24 V supply voltage Protection class Interface IO-Link (via C/Q = BK) Interface type Device profile Smart Sensor Transfer rate COM 2 (38.4 kBaud) IO-Link Revision 1.1 Min. cycle time 2.3 ms Process data witdh Process data input 1 Bit Process data output 2 Bit SIO mode support 0x110515 (1115413) Device ID Compatible master port type Output Switching type C/Q - Pin4: NPN normally closed / dark-on, PNP normally open / light-on, IO-Link /Q - Pin2: NPN normally open / light-on, PNP normally closed / Signal output 2 push-pull (4 in 1)outputs, short-circuit protected, reverse polarity protected, overvoltage protected Switching voltage max. 30 V DC max. 100 mA, resistive load Switching current Usage category DC-12 and DC-13 < 1.5 V DC Voltage drop U_{d} Switching frequency 500 Hz Response time 1 ms Conformity Communication interface IEC 61131-9 Product standard EN 60947-5-2 **Ambient conditions** -40 ... 60 °C (-40 ... 140 °F) , fixed cable Ambient temperature -25 ... 60 °C (-13 ... 140 °F), movable cable not appropriate for conveyor chains Storage temperature -40 ... 70 °C (-40 ... 158 °F) **Mechanical specifications** Housing width 13.9 mm Housing height 31.9 mm Housing depth 18.3 mm Degree of protection IP67 / IP69 / IP69K Connection 2 m fixed cable Material PC (Polycarbonate) Housing Optical face Float glass Mass approx. 36 g Cable length 2 m Approvals and certificates **UL** approval E87056, cULus Listed, class 2 power supply, type rating 1

Accessories

IO-Link-Master02-USB

IO-Link master, supply via USB port or separate power supply, LED indicators, M12 plug for sensor connection

Other suitable accessories can be found at www.pepperl-fuchs.com



Curves/Diagrams

