Dimensions



CE

Model Number

OBT15-R2-E2-0,2M-V31

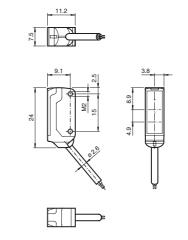
Triangulation sensor (BGS) with fixed cable and 4-pin, M8 connector

Features

- High-performance miniature ٠ photoelectric sensors
- 45° cable outlet for maximum ٠ mounting freedom under extremely tight space constraints
- Improvement in machine availability ٠ with abrasion-resistant, antistatic glass front
- Extremely small light spot for very high switching point accuracy
- Highly visible light spot, even on dark materials
- Precision object detection, almost • irrespective of the color

Product information

The nano sensor has been developed for a broad range of applications. It offers excellent durability and is exceptionally easy to install. The housing is compact and, with its 45° cable outlet, can be installed in the smallest spaces. New functional principles and functionality open up a range of new options. The abrasion-resistant lens allows long operating times close to the moving object.



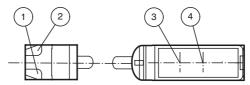
Electrical connection



Pinout



Indicators/operating means



1	Operating display	green
2	Signal display	yellow
3	Emitter	
4	Receiver	

Refer to "General Notes Relating to Pepperl+Fuchs Product Information" Pepperl+Fuchs Group www.pepperl-fuchs.com

USA: +1 330 486 0001 fa-info@us.pepperl-fuchs.com

Germany: +49 621 776 1111 fa-info@de.pepperl-fuchs.com

Singapore: +65 6779 9091 fa-info@sg.pepperl-fuchs.com

⁵ PEPPERL+FUCHS 1

Technical data

Technical data		
General specifications		
Detection range		2 15 mm
Reference target		standard white, 100 mm x 100 mm
Light source		LED
Light type		modulated visible red light , 630 nm
Black/White difference (6 %/90 %))	< 5 % at 15 mm
Angle deviation		approx. 2 °
Diameter of the light spot		approx. 2 mm at a distance of 15 m
Angle of divergence		approx. 2 °
Optical face		frontal
Ambient light limit		EN 60947-5-2 : 30000 Lux
Functional safety related parame	eters	
MTTF _d		800 a
Mission Time (T _M)		20 a
Diagnostic Coverage (DC)		0 %
Indicators/operating means		
Operation indicator		LED green, statically lit Power on , s
		flashing (approx. 4 Hz)
Function indicator		LED yellow ON: lights when object
Electrical specifications		
Operating voltage	UB	10 30 V DC , class 2
No-load supply current	I ₀	< 10 mA
Output		
Switching type		NO contact
Signal output		1 PNP output, short-circuit protected open collector
Switching voltage		max. 30 V DC
Switching current		max. 50 mA , resistive load
Voltage drop	Ud	≤ 1.5 V DC
Switching frequency	f	approx. 800 Hz
Response time		600 μs
Conformity		EN 000 (7 5 0
Product standard		EN 60947-5-2
Ambient conditions		
Ambient temperature		-25 60 °C (-13 140 °F)
Storage temperature		-30 70 °C (-22 158 °F)
Mechanical specifications		
Housing width		7.5 mm
Housing height		24 mm
Housing depth		11.2 mm IP67
Degree of protection Connection		
Material		200 mm fixed cable with 4-pin, M8x
Housing		PC/ABS and TPU
Optical face		glass
Cable		PUR
Installation		Fixing screws , 2 x M2 allen head so
Mass		approx. 20 g
Cable length		200 mm
Approvals and certificates		
UL approval		cULus Recognized, Class 2 Power
CCC approval		CCC approval / marking not require

short-circuit : LED green is detected

NO contact
1 PNP output, short-circuit protected, reverse polarity protected, open collector
max. 30 V DC
max. 50 mA , resistive load
≤ 1.5 V DC
approx. 800 Hz
600 μs
EN 60947-5-2
-25 60 °C (-13 140 °F)
-30 70 °C (-22 158 °F)

x1 connector

screws included with delivery

er Source

ired for products rated ≤36 V

MH-R2-01 Mounting aid for R2 series, Mounting bracket MH-R2-02 Mounting aid for R2 series, Mounting bracket MH-R2-03 Mounting aid for R2 series, Mounting bracket MH-R2-04 Mounting aid for R2 series, Mounting bracket V31-GM-2M-PUR

Accessories

Female cordset single-ended, M8, 4-pin, PUR cable

V31-WM-2M-PUR Female cordset single-ended, M8, 4-pin, PUR cable

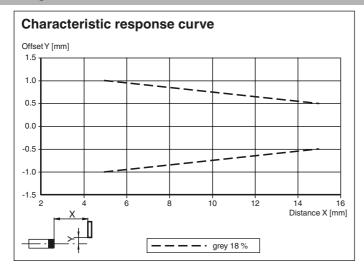
Other suitable accessories can be found at www.pepperl-fuchs.com

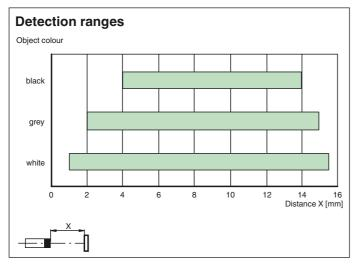
www.pepperl-fuchs.com

Germany: +49 621 776 1111 fa-info@de.pepperl-fuchs.com

Singapore: +65 6779 9091 fa-info@sg.pepperl-fuchs.com

Curves/Diagrams





Release date: 2019-10-30 02:09 Date of issue: 2019-10-30 262344_eng.xml

Refer to "General Notes Relating to Pepperl+Fuchs Product Information" Pepperl+Fuchs Group www.pepperl-fuchs.com