



CE





# **Model Number**

## OBR6000-R103-2EP-IO

Retroreflective sensor with fixed cable

## **Features**

- Miniature design with versatile mounting options
- Extended temperature range -40°C ... 60°C
- · High degree of protection IP69K
- IO-link interface for service and process data

# **Product information**

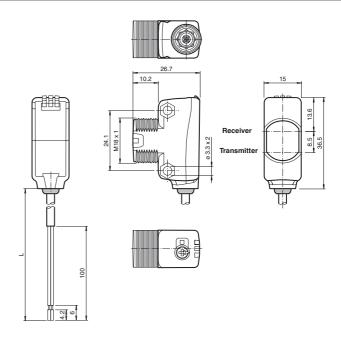
The R103 series miniature optical sensors are the first devices of their kind to offer an end-to-end solution in a small single standard design — from thru-beam sensor through to a distance measurement device. As a result of this design, the sensors are able to perform practically all standard automation tasks.

The entire series enables sensors to communicate via IO-Link.

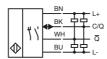
The DuraBeam laser sensors are durable and can be used in the same way as a standard sensor.

The use of Multi Pixel Technology gives the standard sensors a high level of flexibility and enables them to adapt more effectively to their operating environment.

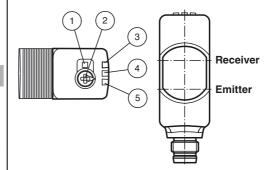
# **Dimensions**



# **Electrical connection**



# Indicators/operating means



- 1 Light-on/dark-on changeover switch
- 2 Sensivity adjuster
- 3 Operating indicator / dark on
- 4 Function indicator
- 5 Operating indicator / light on

www.pepperl-fuchs.com



Technical data		
General specifications		
Effective detection range		0 6 m
Reflector distance		0.03 6 m
Threshold detection range		8 m
Reference target		H85-2 reflector
Light source		LED
Light type		modulated visible red light
LED risk group labelling		exempt group
Polarization filter		
		yes
Diameter of the light spot		approx. 65 mm at a distance of 1 m 3.7 °
Angle of divergence		<del></del>
Ambient light limit		EN 60947-5-2
unctional safety related parame	eters	
MTTF <sub>d</sub>		724 a
Mission Time (T <sub>M</sub> )		20 a
Diagnostic Coverage (DC)		0 %
ndicators/operating means		
Operation indicator		LED green: constantly on - power on flashing (4Hz) - short circuit flashing with short break (1 Hz) - IO-Link mode
Function indicator		Yellow LED: Permanently lit - light path clear Permanently off - object detected
		Flashing (4 Hz) - insufficient operating reserve
Control elements		Light-on/dark-on changeover switch
Control elements		sensitivity adjustment
Parameterization indicator		IO link communication: green LED goes out briefly (1 Hz)
lectrical specifications		
Operating voltage	$U_{B}$	10 30 V DC
Ripple	D	max. 10 %
No-load supply current	I <sub>0</sub>	< 25 mA at 24 V supply voltage
Protection class	-0	III
nterface		111
		10 1 into ( vin 0/0 vin 4 )
Interface type		IO-Link ( via C/Q = pin 4 )
Transfer rate		COM 2 (38.4 kBaud)
IO-Link Revision		1.1
Min. cycle time		2.3 ms
Process data witdh		Process data input 2 Bit Process data output 2 Bit
SIO mode support		yes 0::110004 (1114000)
Device ID		0x110204 (1114628)
Compatible master port type		A
Output		
Switching type		The switching type of the sensor is adjustable. The default setting is: C/Q - BK: NPN normally open / dark-on, PNP normally closed light-on, IO-Link /Q - WH: NPN normally closed / light-on, PNP normally open dark-on
Signal output		2 push-pull (4 in 1)outputs, short-circuit protected, reverse polarity protected, overvoltage protected
Switching voltage		max. 30 V DC max. 100 mA , resistive load
Switching current		,
Usage category		DC-12 and DC-13
	U <sub>d</sub>	≤ 1.5 V DC
Voltage drop	f	1000 Hz
Switching frequency	1	
- ·	1	0.5 ms
Switching frequency	1	0.5 ms
Switching frequency Response time	ı	0.5 ms IEC 61131-9
Switching frequency Response time Conformity		
Switching frequency Response time Conformity Communication interface Product standard	'	IEC 61131-9
Switching frequency Response time Conformity Communication interface		IEC 61131-9 EN 60947-5-2 -40 60 °C (-40 140 °F) , fixed cable
Switching frequency Response time Conformity Communication interface Product standard Ambient conditions		IEC 61131-9 EN 60947-5-2 -40 60 °C (-40 140 °F) , fixed cable -25 60 °C (-13 140 °F) , movable cable not appropriate f
Switching frequency Response time Conformity Communication interface Product standard Ambient conditions Ambient temperature Storage temperature		IEC 61131-9 EN 60947-5-2 -40 60 °C (-40 140 °F) , fixed cable -25 60 °C (-13 140 °F) , movable cable not appropriate for conveyor chains
Switching frequency Response time Conformity Communication interface Product standard Ambient conditions Ambient temperature Storage temperature Mechanical specifications		IEC 61131-9 EN 60947-5-2  -40 60 °C (-40 140 °F) , fixed cable -25 60 °C (-13 140 °F) , movable cable not appropriate to conveyor chains -40 70 °C (-40 158 °F)
Switching frequency Response time Conformity Communication interface Product standard Ambient conditions Ambient temperature Storage temperature Mechanical specifications Housing width		IEC 61131-9 EN 60947-5-2  -40 60 °C (-40 140 °F) , fixed cable -25 60 °C (-13 140 °F) , movable cable not appropriate conveyor chains -40 70 °C (-40 158 °F)
Switching frequency Response time Conformity Communication interface Product standard Ambient conditions Ambient temperature Storage temperature Mechanical specifications Housing width Housing height		IEC 61131-9 EN 60947-5-2  -40 60 °C (-40 140 °F) , fixed cable -25 60 °C (-13 140 °F) , movable cable not appropriate conveyor chains -40 70 °C (-40 158 °F)  15 mm 36.5 mm
Switching frequency Response time Conformity Communication interface Product standard Ambient conditions Ambient temperature Storage temperature Mechanical specifications Housing width Housing height Housing depth		IEC 61131-9 EN 60947-5-2  -40 60 °C (-40 140 °F) , fixed cable -25 60 °C (-13 140 °F) , movable cable not appropriate to conveyor chains -40 70 °C (-40 158 °F)  15 mm 36.5 mm 26.7 mm
Switching frequency Response time Conformity Communication interface Product standard Ambient conditions Ambient temperature Storage temperature Mechanical specifications Housing width Housing height Housing depth Degree of protection		IEC 61131-9 EN 60947-5-2  -40 60 °C (-40 140 °F) , fixed cable -25 60 °C (-13 140 °F) , movable cable not appropriate for conveyor chains -40 70 °C (-40 158 °F)  15 mm 36.5 mm 26.7 mm IP67 / IP69 / IP69K
Switching frequency Response time Conformity Communication interface Product standard Ambient conditions Ambient temperature Storage temperature Mechanical specifications Housing width Housing height Housing depth		IEC 61131-9 EN 60947-5-2  -40 60 °C (-40 140 °F) , fixed cable -25 60 °C (-13 140 °F) , movable cable not appropriate for conveyor chains -40 70 °C (-40 158 °F)  15 mm 36.5 mm 26.7 mm
Switching frequency Response time Conformity Communication interface Product standard Ambient conditions Ambient temperature Storage temperature Mechanical specifications Housing width Housing height Housing depth Degree of protection		IEC 61131-9 EN 60947-5-2  -40 60 °C (-40 140 °F) , fixed cable -25 60 °C (-13 140 °F) , movable cable not appropriate for conveyor chains -40 70 °C (-40 158 °F)  15 mm 36.5 mm 26.7 mm IP67 / IP69 / IP69K
Switching frequency Response time Conformity Communication interface Product standard Ambient conditions Ambient temperature Storage temperature Mechanical specifications Housing width Housing height Housing depth Degree of protection Connection		IEC 61131-9 EN 60947-5-2  -40 60 °C (-40 140 °F) , fixed cable -25 60 °C (-13 140 °F) , movable cable not appropriate for conveyor chains -40 70 °C (-40 158 °F)  15 mm 36.5 mm 26.7 mm IP67 / IP69 / IP69K
Switching frequency Response time Conformity Communication interface Product standard Ambient conditions Ambient temperature Storage temperature Mechanical specifications Housing width Housing height Housing depth Degree of protection Connection Material		IEC 61131-9 EN 60947-5-2  -40 60 °C (-40 140 °F) , fixed cable -25 60 °C (-13 140 °F) , movable cable not appropriate for conveyor chains -40 70 °C (-40 158 °F)  15 mm 36.5 mm 26.7 mm IP67 / IP69 / IP69K 2 m fixed cable

# **Accessories**

# IO-Link-Master02-USB

IO-Link master, supply via USB port or separate power supply, LED indicators, M12 plug for sensor connection

# OMH-R103-01

Mounting bracket

## OFR-100/100

Reflective tape 100 mm x 100 mm

# REF-H33

Reflector with screw fixing

## REF-H50

Reflector, rectangular 51 mm x 61 mm, mounting holes, fixing strap

## REF-H85-2

Reflector, rectangular 84.5 mm x 84.5 mm, mounting holes

### REF-VR10

Reflector, rectangular 60 mm x 19 mm, mounting holes

## OMH-R101-Front

Mounting Clamp

### OMH-R101

Mounting Clamp

## OMH-4.1

Mounting Clamp

### OMH-ML6

Mounting bracket

# OMH-ML6-U

Mounting bracket

# OMH-ML6-Z

Mounting bracket

Other suitable accessories can be found at www.pepperl-fuchs.com



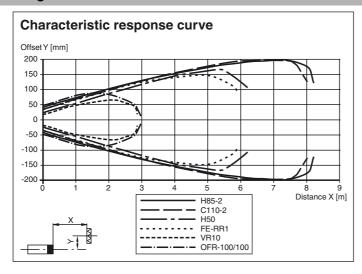
2 m

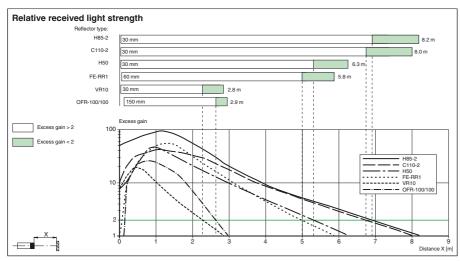
Approvals and certificates

UL approval E87056 , cULus Listed , class 2 power supply , type rating 1

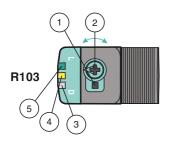
# **Curves/Diagrams**

Cable length





# **Functions and Operation**



- 1 Light-on / dark-on changeover switch
- 2 Sensing range / sensitivity adjuster
- 3 Operating indicator / dark on
- 4 Signal indicator
- 5 Operating indicator / light on

To unlock the adjustment functions turn the sensing range adjuster / sensitivity adjuster for more than 180 degrees.

# **Sensing Range/ Sensitivity**

Turn sensing range / sensitivity adjuster clockwise to increase sensing range / sensitivity.

Turn sensing range / sensitivity adjuster counter clockwise to decrease sensing range / sensitivity.

If the end of the adjustment range is reached, the signal indicator starts flashing with 8 Hz.

# **Light-on / Dark-on Configuration**

Press the light-on / dark-on changeover switch for more than 1 second (less than 4 seconds). The light-on / dark-on mode changes and the operating indicators are activated accordingly.

If you press the light-on / dark-on changeover switch for more than 4 seconds, the light-on /dark-on mode changes back to the original setting. On release of the light-on / dark-on changeover switch the current state is activated.

267075-100274\_eng.xml

# **Restore Factory Settings**

Press the light-on / dark-on changeover switch for more than 10 seconds (less than 30 seconds) until all LEDs turn off. On release of the light-on / dark-on changeover switch the signal indicator turns on. After 5 seconds the sensor resumes operation with factory default settings.

After 5 minutes of inactivity the sensing range / sensitivity adjustment is locked. In order to reactivate the sensing range / sensitivity adjustment, turn the sensing range / sensitivity adjuster for more than 180 degrees.