





 ϵ



Model Number

ML100-55/98/103

Retroreflective sensor with 3-pin, M8 x 1 connector

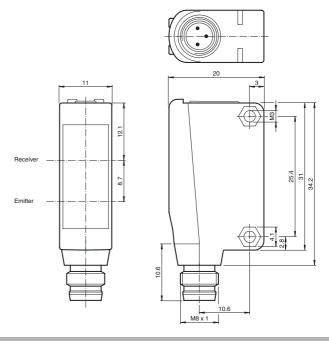
Features

- Miniature design
- Clearly visible function indicators
- · Not sensitive to ambient light
- Very bright, highly visible light spot
- Full metal thread mounting
- Clearly visible LEDs for Power ON, switching state and weak signal indication

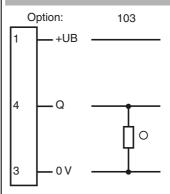
Product information

The ML100 series is characterized by its miniature housing with integral, all-metal threaded bushings. All versions are equipped with a visible red transmitter LED. This greatly simplifies installation and commissioning. The switching states are easily visible from all directions thanks to the highly visible LEDs.

Dimensions



Electrical connection



- O = Light on
- = Dark on

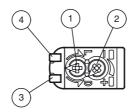
Pinout

Wire colors in accordance with EN 60947-5-2

1 (3) 3

1 BN (brown) 3 BU (blue) 4 BK (black)

Indicators/operating means



1	Light-Dark-switching		
2	Sensitivity adjuster		
3	Signal display	yellow	
4	Operating display	areen	



Technical data			
General specifications			
Effective detection range		0 5 m	
Reflector distance		0.01 5 m	
Threshold detection range		7 m	
Reference target		H50 reflector	
Light source		LED	
Light type Polarization filter		modulated visible red light yes	
Angle of divergence		approx. 4 °	
Optical face		frontal	
Ambient light limit		EN 60947-5-2:2007+A1:2012	
Functional safety related param	eters		
MTTF _d		860 a	
Mission Time (T _M)		20 a	
Diagnostic Coverage (DC)		0 %	
Indicators/operating means			
Operation indicator		LED green: power on	
Function indicator		LED yellow: lights up when receiving the light beam; flashes when falling short of the stability control; OFF when light beam is interrupted	
Control elements		sensitivity adjustment	
Control elements		Light-on/dark-on changeover switch	
Electrical specifications			
Operating voltage	U _B	10 30 V DC	
Ripple		max. 10 %	
No-load supply current	I ₀	< 20 mA	
Output			
Switching type		The switching type of the sensor is adjustable. The default setting is: light on	
Signal output		1 PNP output, short-circuit protected, reverse polarity protected, open collector	
Switching voltage		max. 30 V DC	
Switching current		max. 100 mA , resistive load	
Voltage drop	U _d	≤ 1.5 V DC	
Switching frequency	f	1000 Hz	
Response time		0.5 ms	
Ambient conditions			
Ambient temperature		-30 60 °C (-22 140 °F)	
Storage temperature		-40 70 °C (-40 158 °F)	
Mechanical specifications			
Degree of protection		IP67	
Connection		M8 x 1 connector, 3-pin	
Material			
Housing		PC (Polycarbonate)	
Optical face		PMMA	
Mass		approx. 10 g	
Tightening torque, fastening scre		0.6 Nm	
Compliance with standards and ves	l directi	•	
Directive conformity			
EMC Directive 2004/108/EC		EN 60947-5-2:2007+A1:2012	
Standard conformity			
Standards		UL 60947-5-2	
Approvals and certificates			
UL approval		cULus Listed, Class 2 Power Source or listed Power Supply with a limited voltage output with (maybe integrated) fuse (max. 3.3 A according UL248), Type 1 enclosure	

Accessories

OMH-F10-ML100

Mounting aid for ML100 series

OMH-ML100-03

Mounting aid for round steel ø 12 mm or sheet 1.5 mm ... 3 mm

OMH-ML100-04

Mounting aid for ML100 series, Mounting bracket

OMH-ML100-05

Mounting aid for ML100 series, Mounting bracket

OMH-10

Mounting aid

REF-H85-2

Reflector, rectangular 84.5 mm x 84.5 mm, mounting holes

REF-C110-2

Reflector, round ø 84 mm, central mounting hole

REF-H60-2

Reflector with mounting holes

Reflector, rectangular 51 mm x 61 mm, mounting holes, fixing strap

REF-H33

Reflector with screw fixing

OFR-70-2

Reflective tape 70 mm x 70 mm

V3-WM-2M-PUR

Cable socket, M8, 3-pin, PUR cable

OMH-ML100-S1

Mounting bracket

OMH-ML100-08

Mounting aid for ML100 series, Snap-in

Other suitable accessories can be found at www.pepperl-fuchs.com

CCC approval

CCC approval / marking not required for products rated \leq 36 V

Curves/Diagrams

